#### Filmhouse Visual Guide

Filmhouse 88 Lothian Road Edinburgh EH3 9BZ

Telephone: 0131 228 2688

Email Address: <a href="mailto:admin@filmhousecinema.com">admin@filmhousecinema.com</a>

Website: <a href="https://www.filmhousecinema.com/">https://www.filmhousecinema.com/</a>



#### **Contents:**

#### Main Entrance p.3

Foyer p.6

#### **Toilets**

- **Accessible** p.9 & 25
- Ladies p.7
- **Gents** p.7
- **Gender Neutral** p.9, 14 & 25

CaféBar p.10

**Cinema 1** p.12

**Cinema 2** p.16

**Cinema 3** p.21

We keep a spare wheelchair with a memory foam cushion on the premises, which is available for public use if required.



## **Main Entrance**




• There is a permanent ramp to our main entrance.


- The first set of doors are automatic side-opening.
- They have a width of 1371.6mm.



- The second set of doors open by pushing a button on the right hand side.
- They open inwardly towards the foyer.
- They have a width of 1320.8mm.



# Foyer



- We have two points of sale at our Box Office.
- The sale point on the right is fitted with a hearing loop.



- The gents' toilets are to the right hand side of the Box Office, it has 2 toilet stalls and a set of urinals.
- The ladies' toilets are to the left hand side of the Box Office; it has 4 toilet stalls.

- Our first accessible toilet is to the left of the Box Office, along a corridor.
- The accessible toilet is gender neutral.
- The corridor is 1219.2mm wide from the left hand side wall to the recycling bins on the right.
- This toilet also has a baby change facility.






- The door is 787.4 wide.
- There is 1336.85mm to the side of the toilet.
- There is 1017.1mm to the front of the toilet.
- The toilet is 478mm high and has a handrail.
- There is a fold-down grab rail to the right of the toilet to assist with transfers from wheelchairs.
- There is a red cord to the right of the hand towel dispenser that can be pulled in the event of a fall or emergency to alert the staff for assistance.

#### CaféBar



- None of the seats in CaféBar are fixed and so can be moved around on request to accommodate required wheelchair or mobility space.
- There is a hearing loop fitted at the sales point.

- There is a permanent ramp at the entrance to the CaféBar.
- The ramp is 1371.6mm wide.




# Cinema 1



• Cinema 1 has stadium seating, with low steps to each row (190.5mm in height).

- Cinema 1 has two Accessible Spaces depending on whether social distancing is in place or not. These are located at the front of the cinema.
- The space 1498.6mm wide when in single use and 749.3mm wide when in double use. It's 1181.1mm long.
- These spaces are accessible via a permanent ramp.



- Cinema 1 can be accessed from a set of stairs to the left hand side of the Box Office.
- There are 31 steps.
- Once at the top, you will enter from the back of the cinema.
- Cinema 1 can also be accessed via a lift which is situated at the end of the corridor to the left hand side of the Box Office.
- Once at the bottom, the Cinema 1 lift is to the left, opposite first platform lift.
- The lift entrance is 800.1mm wide


The interior of the lift is 1371.6 long and 1066.8 wide.



- The lift only travels between the first floor and the ground floor.
- The button for Cinema 1 is 1299mm off the ground.
- Once at the top, you will enter Cinema 1 on the right hand side and will be at the front of the cinema.
- The Cinema 1 entrance is 1066.8mm wide.
- There is an Evac Chair outside this cinema to help with evacuation in the event of an emergency.


- Cinema 1 has Gender Neutral Toilets on either side, which are accessible from the doors midway along the cinema.
- The Accessible Toilet for Cinema 1 is next in the corridor next to the Box Office and is accessible by lift.
- The Gender Neutral Toilets on the left hand side have 2 toilet stalls.
- The Gender Neutral Toilets on the right hand side have 3 toilet stalls
- The right hand side toilet also has a baby change facility.

## Cinema 2




- Cinema 2 is situated at the end of the corridor to the left of the Box Office.
- The corridor is 1219.2mm wide.

- There is platform lift next to a small set of stairs (4 steps) after the first corridor.
- The lift is 1397mm long and 825.5mm wide.
- The lift can hold up to 250kg.




• The remaining corridor is 1308.1mm wide.


- There are 5 steps into Cinema 2
- Cinema 2 is stadium seating. It has a step to each row that is 127mm high.




- Cinema 2 can also be accessed via a platform lift next to the first exit at the far end of the corridor.
- The lift is 1397mm long and 825.5mm wide.
- The lift can hold up to 250kg.
- There is a door into the cinema that opens outwardly on the landing. An usher can be asked to open this when the lift is in use.
- The door is 762mm wide.



- There is one accessible space in Cinema 2. It is located at the back of the cinema.
- It is 1524mm wide and 1397mm long.
- There is an Evac Chair outside this cinema to help with evacuation in the event of an emergency.




## Cinema 3




- Cinema 3 is situated at the end of the corridor to the left of the Box Office.
- The corridor is 1219.2mm wide.

- There is platform lift next to a small set of stairs (4 steps) after the first corridor.
- The lift is 1397mm long and 825.5mm wide.
- The lift can hold up to 250kg.




• The corridor after the lift is 1308.1mm wide.

• Cinema 3 is down the bottom of the next corridor to the left, it is 1193.8mm wide.




• The door to Cinema 3 can be opened 1092.2mm wide.

- Cinema 3 has one accessible space. It is located at the back of the cinema.
- The space is 1016mm wide and 1117.6mm long



#### **Toilets for Cinema 2 & 3**



- The accessible toilet for Cinema 2 & 3 is located outside Cinema 2, next to the Usher Booth.
- This toilet is gender neutral.
- The door is 762 mm wide.
- There is 1242.9mm to the side of the toilet.

- There is 1417.9 to the front of the toilet.
- The toilet is 513.9mm high and has a handrail to the side.
- There is a fold-down grab rail to the right of the toilet to assist with transfers from wheelchairs.
- There is a red cord to the right of the toilet that can be pulled in the event of a fall or emergency to alert the staff for assistance.
- This toilet has a baby change facility.